# CADMUS 68" CAST IRON ROLL TOP TUB WITH 7" DECK HOLES

Cat. No. CTR7H67





L: 68" W: 30-1/2"

H: 23-1/4" (from floor to top of tub) 18-5/8" (from bottom of tub to top

of tub)



# The following is recommended for CTR7H67 tubs with deck holes:

•Rim-mounted faucet: part #4601 or 4201

•Straight bath supplies: part #5577

·Leg tub drain: part #5599

•Complete shower unit: part #4063

Gallon Capacity: 57
Shipping Weight: 502 lbs.
Empty Weight: 309 lbs.
Filled Weight: 785 lbs.

#### **Features:**

- ► Inside finish is white enamel
- ► Cast Iron ball and claw feet available in 8 finishes or unfinished
- ► Tub exterior is white (epoxy)
- ▶7" centers in tub deck
- ► Non-skid strips
- ► Feet attached and leveled before shipment
- ► Tub thoroughly inspected before shipment

#### **Foot Finishes:**

**UF** Unfinished

**BL** Painted Black

**BQ** Painted Bisque

PB Polished Brass



**CP** Polished Chrome

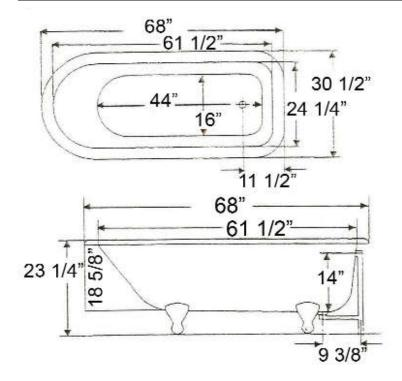
WH Painted White

PN Polished Nickel

**SN** Brushed Nickel

ORB Oil Rubbed Bronze

**Custom Colors Available** (inside of tub is always white enamel): Painted bathtubs are considered "special order" and are not returnable \$160 Bisque or Black \$250 Designer Color



Dimensions of fixture are nominal and may vary within the range of tolerances established by ANSI Standard A112.19.2. Dimensions and specifications subject to change without notice.

# **TUB RIM MOUNT FILLER WITH HANDSHOWER**

Cat. No. 4601







- ► Brass construction
- ► Elephant spout length is 5-3/4"
- ► Flow rate is 3.7 GPM
- ► Available with porcelain lever (4601- PL) or metal cross lever handles (4601-MC)
- ► Telephone handshower with cradle and hose
- ► Handshower flow rate 2.5 GPM
- ► Handshower includes backflow preventer
- ▶6" Elbow mounts included
- ► IAPMO approved
- ▶7" Centers for deck mounting on acrylic or cast iron tubs
- ▶ 1/4 Turn ceramic disc cartridges
- ► To be used with straight bath supplies, Part #5577

#### Finishes:

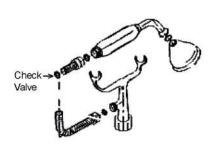
BP **Polished Brass** Polished Chrome CP

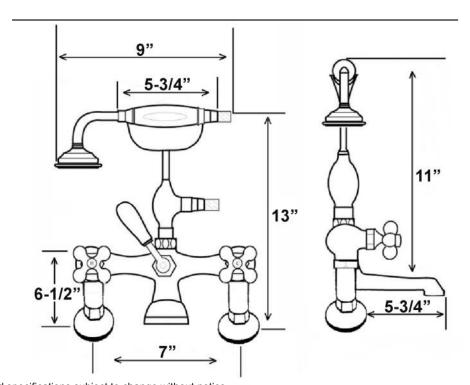
**Brushed Nickel** 

PN Polished Nickel **ORB** Oil Rubbed Bronze









Dimensions are nominal and may vary. Dimensions and specifications subject to change without notice.

## STRAIGHT BATH SUPPLIES

Cat.No. 5577





H: 24"

OD: 1/2"

**Interior Dimensions:** 

Basin Interior: 13" x 11 7/8"

Basin Depth: 7 1/2"

Mount bolts height: 30"

Mount holes cc: 6"

Spout hole: 1 3/8"

#### Features:

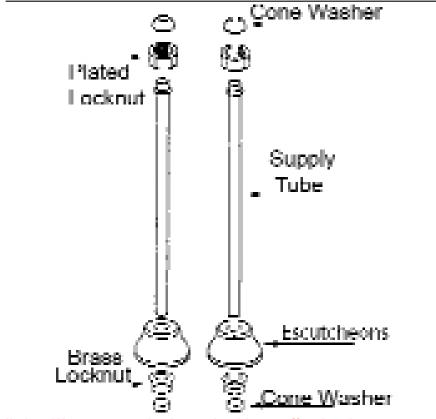
- ▶ For use with faucets mounted to the tub deck
- ► No stops
- ▶ ½" Compression inlet
- ▶¾" Compression outlet
- ► Bottom flange 2-1/2" diameter
- ▶ 0.500" Outer diameter
- ▶ 0.400" Inner diameter
- ▶ 0.030" Thickness of the wall
- ► Available in 5 Finishes

#### Finishes:

CP Polished ChromeSN Brushed NickeBP Polished BrassORB Oil Rubbed BronzePN Polished Nickel

#### Compliance Certification

Meets or exceeds the following specifications: ASME-A112 (and 19.6M) for Vitreous china fixtures. ASME 112.19.9M for fire clay fixtures.



Use on concrete floors requires special installation. We recommend using a plumbing proffessional.

Dimensions and specifications subject to change without notice.

## LEG TUB DRAIN

Cat. No. 5599





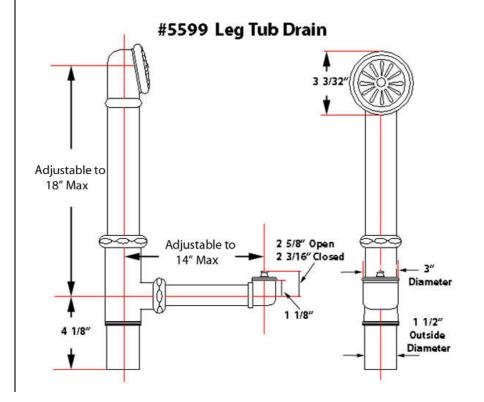
Escutcheon Height: 1-1/4"

#### **Features:**

- ► Twist-and-lift stopper
- ► Includes deep escutcheon
- ► Height adjustable 15"-18"
- ▶ Depth adjustable 12"-14"
- ► Includes deep escutcheon
- ►IAPMO approved
- ► Available in 5 Finishes

#### Finishes:

CP Polished ChromeBP Polished BrassSN Brushed NickelPN Polished NickelORB Oil Rubbed Bronze



Dimensions and specifications subject to change without notice.

# "D" SHAPED SHOWER ROD

Cat. No. 4145





#### Features:

- ▶ 1" Solid brass tubing
- ► Includes rectangular flanges(#300)
- ► Includes two "D" rod loop connectors (#331)
- ► Available In 3 Sizes: 48", 54", and 60" (#4145-48, #4145-54, and #4145-60)
- ► All rods come as four pieces
- ► Ceiling Supports Available (#340)
- ► Available in 5 finishes



"D" Rod Loop Connector

#### Finishes:

**CP** Polished Chrome

SN Brushed Nickel

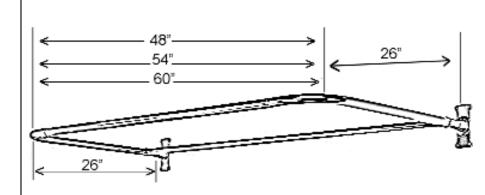
**BP** Polished Brass

**ORB** Oil Rubbed Bronze

PN Polished Nickel



Rectangular Flange



Measurements Show Different Lengths For Each Size Rod.

Dimensions are nominal and may vary. Dimensions and specifications are subject to change without notice.